# HOW TO BUY TICKETS ONLINE FOR AWAY MATCHES



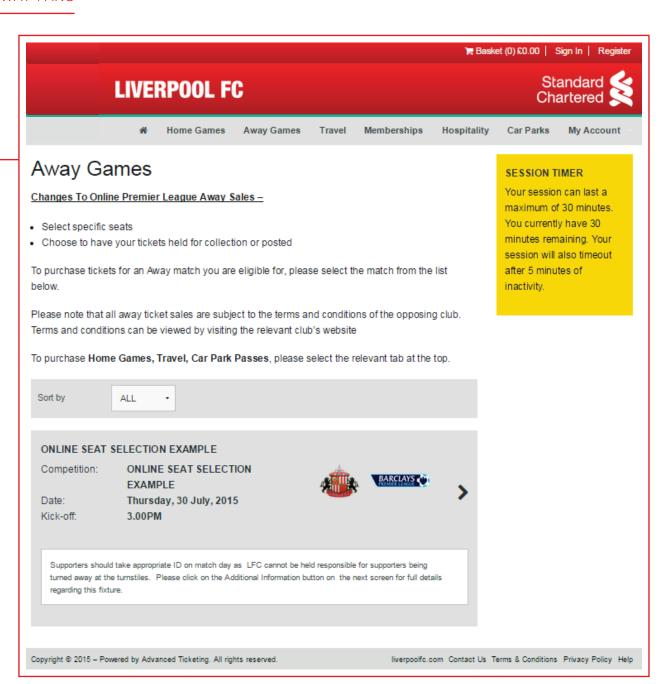
To purchase tickets for Away games visit www.liverpoolfc.com/xyz

You have the option to 'Sign In' at the top of the page, you can do this now or wait until a later stage.

Here you will be shown the matches that are available to buy, click on the match that you would like to purchase tickets for.

On this page you will also be shown information regarding stadium access for concessionary ticket holders.

0You will have 30 minutes to complete your purchase, the session timer will be displayed to tell you how long you have remaining.

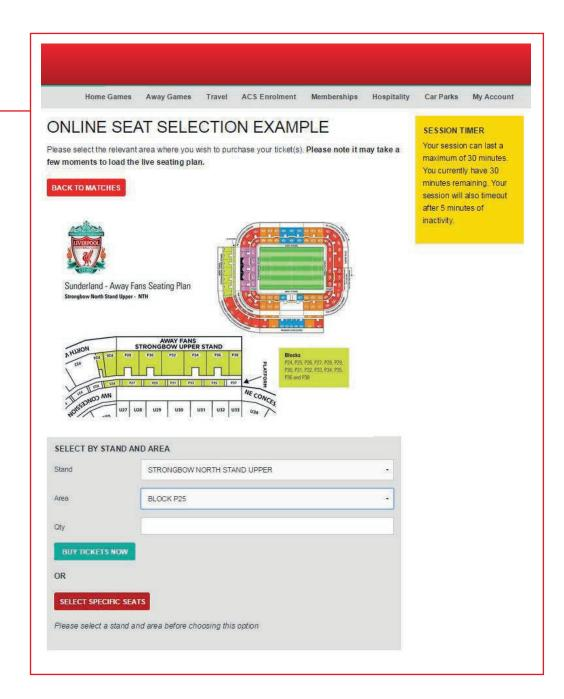


Once you have selected the match you would like to buy tickets for, you will be able to select your seat.

You will be taken to a page like the one on the right, here you will have two options, you can let the online ticket system select the best available seats for you, or you can 'SELECT SPECIFIC SEATS' to choose your own.

If you would like the system to choose your seats for you, you should use the drop down boxes to select your preferred Stand and Area and you will be required to type in the quantity of tickets you need. Once you have done this, click 'BUY TICKETS' to be taken to your shopping basket. If you have chosen this option, please skip to Stage 4 of this guide.

If you would like to select a specific seat, use the drop down boxes as per the previous steps, and click 'SELECT SPECIFIC SEATS' rather than 'BUY TICKETS'. You will then be taken to the seat selection page.



If you have opted to 'SELECT SPECIFIC SEATS' you will be taken to a page like the one to the right.

Here you can make your selection by clicking on the seats displayed on screen, the 'SEAT TYPES' key will show you the status of the seat.

Once you have clicked on seats, your selection will be displayed to the left of the screen. If you are happy with your selections click the 'BUY' button and you will be taken to your shopping basket. If you do not press 'BUY' before leaving the page your seats will be released for other supporters to select.

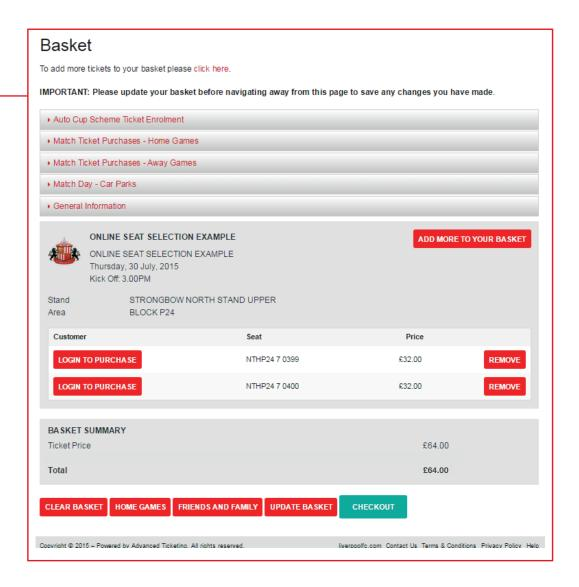
If you would like to remove any of your seats, you can use the **[x]** button next to that seat to remove it, or if you would like to remove all seats click the 'CLEAR' button.

If you wish to change the area which you have selected click 'BACK TO STAND AND AREA SELECTION'.

#### Seat Selection Please select your seats using the stadium plan below or alternatively use the drop down boxes to select best availability. IMPORTANT! 1. Once you have selected seats, ENSURE YOU CLICK ON THE BUY BUTTON BEFORE leaving this page as not doing so will result in any selected seats not being added to your basket. 2. If the seats you have selected are not added to your basket after clicking BUY, this may be because other supporters have selected the same seat(s) at the same time 3. YOU WILL BE ALLOCATED ALTERNATIVE SEATS IF... Only single seats remain in the area you select. The alternative seats you will be allocated will be in the closest available Availability in the stand you have selected is limited and does not meet your requirements. In this instance you will automatically be re-directed to the Ticket Home Page where you should re-select the match and choose an alternative **BACK TO STAND AND AREA SELECTION SEAT TYPES** Stand Area Row Seat RESET ZOOM NTH P24 6 0400 X NTH P24 6 0399 🔀 Unavailable Se CLEAR Copyright © 2015 - Powered by Advanced Ticketing, All rights reserved

Once you are happy with your selections and you have clicked '**BUY**' you will be taken to your shopping basket which will look like the page to the right.

If you did not login at Stage 1, you will be given the opportunity to login on this page.



When you are logged in, you will see a page like this one.

Please ensure that you read the 'MATCH TICKET PURCHASES – AWAY GAMES' information before you confirm your purchase.

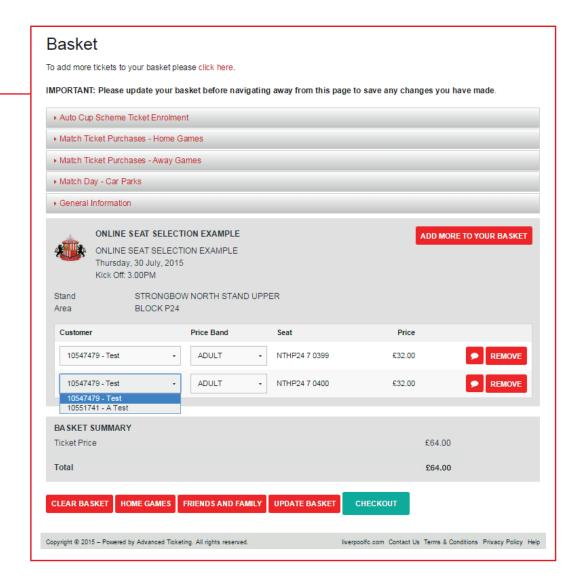
On this page you can use the drop downs to view and select Friends & Family to assign a seat to using the customer drop down. Once you have selected someone from the list, click 'UPDATE BASKET'. To add another Member to your Friends & Family list click the 'FRIENDS AND FAMILY' button along the bottom of the page. Please note, for you to make purchases for another Member, they must also add you to their Friends & Family list.

Use the second column of drop down boxes to select an Adult, Over 65, Young Adult or Junior Concession. Please note that Junior Concessions are only available in designated Adult/Junior areas. Once the price bands have been amended, please ensure that you 'UPDATE BASKET' to save your changes.

To add more tickets to your basket for another game on sale click on the 'ADD MORE TO YOUR BASKET' button at the top of the page.

If you would like to have your tickets held for collection or posted to an alternative address, click on the speech bubble symbol • and turn to Stage 6 for help with completing this process.

Once you have read the information and if you are happy with everything please click 'CHECKOUT'.

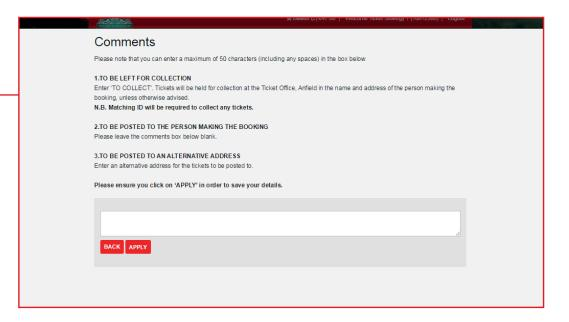


If you have selected to have your tickets held for collection or posted to an alternative address you will be taken to this page.

Here you can type in comments about where you would like your tickets to be delivered to, or details about us holding the tickets for collection. Once you have completed please click 'APPLY', if you click 'BACK' without pressing 'APPLY' your comments will be lost.

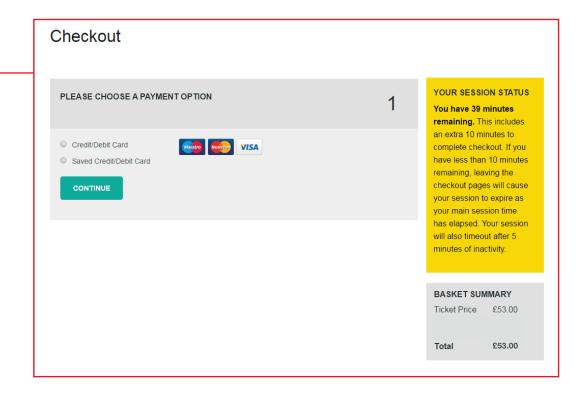
You are limited to a certain number of characters in the instructions box, if you do enter too many an error message will appear if this happens please edit your copy down and click 'APPLY' once you are happy with the content.

Once you have applied all of your comments and are back to your shopping basket, click 'CHECKOUT' to proceed to payment.



When you get to the payment screen you will be given two options to choose from, 'Credit/Debit Card' or 'Saved Credit/Debit Card'. If you have card details saved from a previous transaction that you would like to use, click 'Saved Credit/Debit Card' and then click the 'CONTINUE' button.

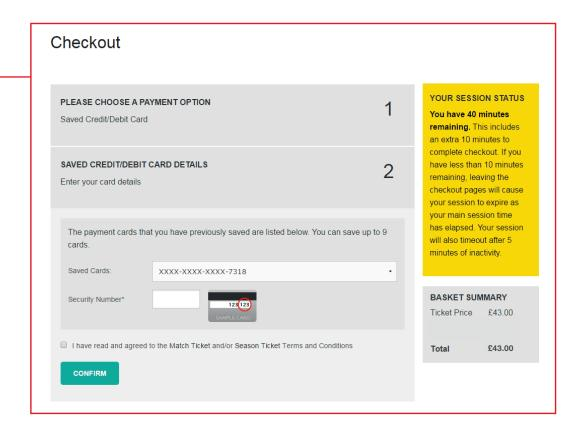
As on previous pages, you will be showing a 'Session Status' box on this page which will keep you updated on the time you have left to complete your purchase. You will have 10 additional minutes on this page.



If you have chosen to use a saved card the card number will automatically populate the 'saved card' field, however you will still be required to enter the security number for security reasons.

Once you have completed all details tick to confirm that you have read our Terms & Conditions.

Once completed click '**CONFIRM**' to process your booking. Once payment has been accepted a confirmation email will be sent to the person who has made the booking.

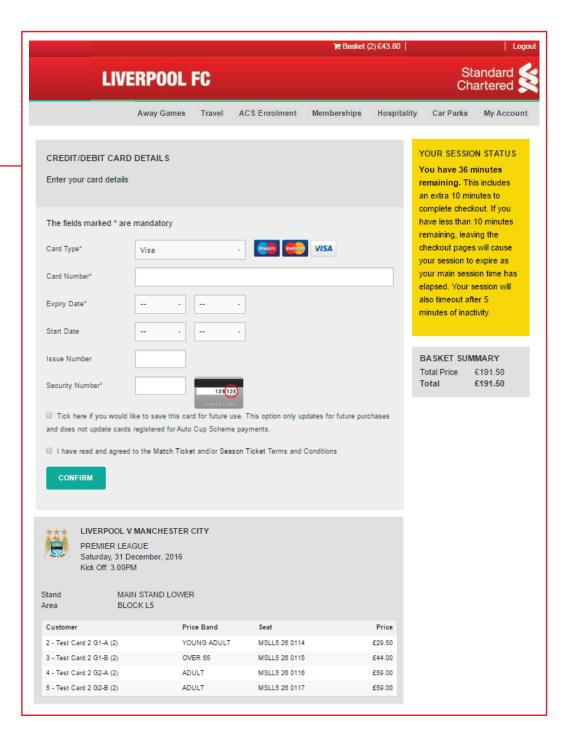


If you have no card details saved already in your account, please enter your details manually on the page displayed to the right. Once you have entered your details, you can choose to store them for future purchases by ticket the box below the card details.

You should also click to confirm that you have read our Terms & Conditions.

If you would like to return to your basket to remove any selections or add additional seats click 'BASKET' at the top of the page to go back a step.

Or if you are happy with all of the details click 'CONFIRM' to process your booking. Once payment has been accepted an email will be sent to the person who has made the booking.



Once your order has been processed you will see the screen to the right.

Payment details, including your payment reference number and total amount charged to your card and a summary of all of your ticket purchases will be displayed on this page.

F Basket (2) £43.80 |

#### **LIVERPOOL FC**



Away Games Travel

ACS Enrolment Memberships Hospitality Car Parks My Account

#### YOUR SESSION STATUS

You have 38 minutes remaining. This includes an extra 10 minutes to complete checkout. If you have less than 10 minutes remaining, leaving the checkout pages will cause your session to expire as your main session time has elapsed. Your session will also timeout after 5 minutes of inactivity.

#### **Checkout Order Confirmation**

#### Payment Details

Payment Reference: 6429068 Payment Type: Credit Card Payment Amount: £191.50

Your transaction is now complete and you have been automatically logged out. A notification email containing details of your transaction will be sent to your registered email address.

Thank you for your continued support of Liverpool Football Club.



#### LIVERPOOL V MANCHESTER CITY

PREMIER LEAGUE Saturday, 31 December, 2016 Kick Off: 3.00PM

Stand MAIN STAND LOWER

BLOCK L5

Customer	Price Band	Fulfilment	Seat	Price
2 - Test Card 2 G1-A (2)	ADULT	Post	MSLL5 26 0114	£59.00
3 - Test Card 2 G1-B (2)	YOUNG ADULT	Post	MSLL5 28 0115	£29.50
4 - Test Card 2 G2-A (2)	OVER 65	Post	MSLL5 26 0116	£44.00
5 - Test Card 2 G2-B (2)	ADULT	Post	MSLL5 28 0117	£59.00

#### BASKET SUMMARY

Total Price £191.50 Total £191.50